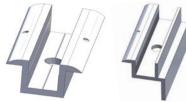




SolarSpeed 4.0 east-west landscape

SolarSpeed advantages







Basic units can be connected by a click system, which ensures good alignment and quick installation.

clamps

The clamps are fastened onto the top profiles with M8 bolts for a reliable connection of your module.

semi-assembled triangles

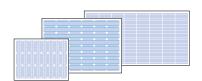
Working with semi-assembled triangles not only saves on installation time, but also drastically reduces the number of individual parts on the roof!

made of zinc-magnesium steel

Perfect for applications with long-term corrosion resistance requirements. Self-healing properties and good electrical conductivity.

inversed layout

Improved aerodynamics resulting in a lightweight solution and improved accessibility beneath modules.



large modules

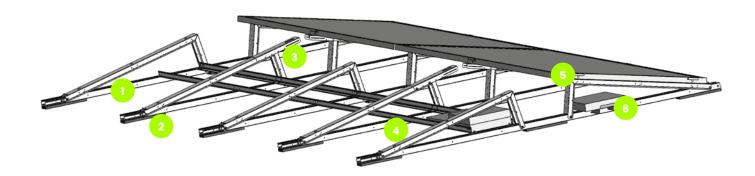
Ideal for new generations of large modules.

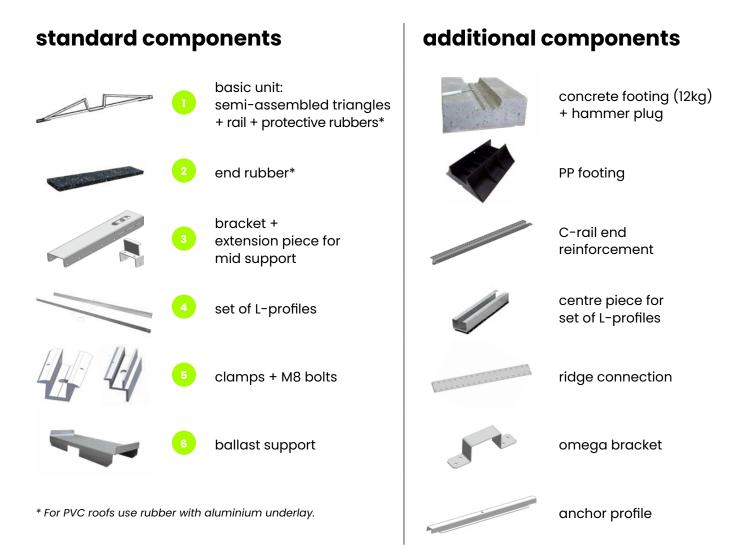






SolarSpeed components





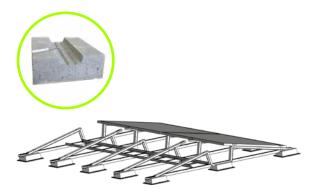
www.avasco-solar.be

3

SolarSpeed 4.0 east-west landscape

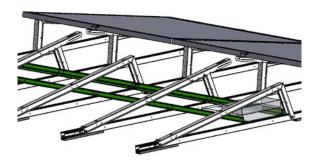
Any printed version may not be up-to-date. The most recent version of this document can be found on the website





SolarSpeed on concrete footing

- Easy to assemble by means of hammer plugs.
- Concrete footing also serves as ballast.
- Very good drainage due to increased space under the profiles.
- Ideal for pebbled and green roofs. Far fewer pebbles have to be removed compared to traditional frames.



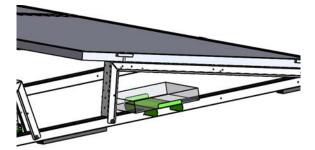
SolarSpeed ballast supply

with sets of L-profiles

- The sets of L-profiles are used to place ballast under the modules and also serve as extra reinforcement of the frame.
- The extra connection between the basic units makes the installation even stronger.

with ballast supports

- Ballast supports can be placed on the inside of the installation.
- The ballast support can be quickly and easily slid over the rail of the basic unit.



Any printed version may not be up-to-date. The most recent version of this document can be found on the website.



ballast with online tool

online calculator

- With our free online software, you can work out your projects very quickly and easily!
- Define the location and environment, make a sketch of the roof, choose the modules and the mounting frame and after drawing up the PV installation, our software calculates the correct ballast plan.
- All information regarding roof loads, mounting structure and placement are included in a clear report, as well as a complete bill of materials.

dimensions and angles

tested and approved

- When developing our mounting frames, the most recent applicable standards and guidelines are always taken into account.
- These frames have undergone wind tunnel testing and the results have been incorporated into our calculations. In this way, we can present a complete technical file when elaborating your project.

Α

Panel Width	Pitch (A)	Height (B)
960 - 1060 MM	2350 MM	300 - 320 MM
1061 - 1140 MM	2500 MM	320 - 340 MM
1141 - 1230 MM	2700 MM	340 - 360 MM
1231 - 1320 MM	2850 MM	360 - 380 MM

Other pitches are available on request.

Any printed version may not be up-to-date. The most recent version of this document can be found on the website.





100% made in Belgium

SolarSpeed is manufactured from A to Z at our production site in Ypres. As a result, we are always in control of the quality of our products, throughout the entire production process. This local production under our own management also ensures that we can respond to market demands in an extremely flexible way. The standards that are applied at all times are those of our quality management system, ISO 9001.



on-site delivery

We always have a large number of mounting frames in stock in our warehouse. This allows us to continue to guarantee short delivery times, especially for your industrial projects. We deliver the materials directly to the site in Europe (intercontinental on demand).



Avasco Solar plc Rodenbachstraat 53 8908 Vlamertinge - Belgium T +32 (0)57 27 15 00 VAT BE 0721.474.320 info@avasco-solar.be www.avasco-solar.be

solar mounting frames